
Profile Studies Studies Studies



Founded in 1818, the University of Hohenheim in Stuttgart is a **specialized university**. It combines the Faculties of Agricultural Sciences, Natural Sciences, and Business, Economics and Social Sciences.

Hohenheim has positioned itself in three research areas that are particularly relevant to society

- Bioeconomy
- Global Food Security and Ecosystems
- Health Sciences

Digital transformations complement and reinforce research and all university activities. Germany's most beautiful **campus university** offers an excellent basis for interdisciplinary cooperation in research and teaching as well as **transparent collaboration**.

The **Humboldtian idea of** unifying teaching and research is key, and it is realized sustainably, especially with the **Humboldt reloaded** program.

Development of student numbers

| in the last 5 years | |
|---------------------|-------|
| WS 2020/2021 | 8,965 |
| WS 2019/2020 | 8,956 |
| WS 2018/2019 | 9,235 |
| WS 2017/2018 | 9,560 |
| WS 2016/2017 | 9,638 |

Graduates (academic vear 2019/2020)

| , and a second control of the second control | |
|--|-------|
| Total number of graduates | 1,904 |
| Women | 1,128 |
| Men | 776 |
| International background | 235 |

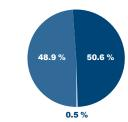
Graduates by degree type

| oracactor by acgree type | |
|----------------------------|-----|
| Bachelor of Science / Arts | 963 |
| Diplom | 0 |
| Master of Science / Arts | 932 |
| State examination | a |

■ Bachelor of Science / Arts

Master of Science / Arts

State examination



Degree programs (WS 2020/21)

| Number of degree program | 40 |
|-----------------------------|----|
| Bachelor's | 10 |
| Master's | 25 |
| Bachelor's Teacher Programs | 1 |
| Master's Teacher Programs | 1 |
| Doctorates | 3 |

Students (WS 2020/21)

| Total number of students | 8,965 |
|--------------------------|-------|
| Women | 5,206 |
| Men | 3,759 |
| International background | 1,282 |

Students by Faculty

Agricultural Sciences

Natural Sciences

■ Business. Economics and Social Sciences



First-year students (academic year 2020/21)

| Total first-year students | 2,712 |
|---------------------------|-------|
| Women | 1,605 |
| Men | 1,107 |
| International background | 298 |

At a glance!

Cooperation and International Resources

Doctorates / Habilitations

Research

| Doctoral candidates, Total (academic year 2019/20) | 129 |
|--|-----|
| Women | 72 |
| Men | 57 |
| International background | 31 |
| Total number of habilitation candidates (2019) | 5 |
| Women | 2 |
| Men | 3 |
| | |

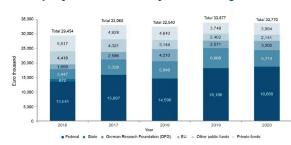
Third-party funds obtained (2020)

| Total third-party funds (in EUR thousand) | 33,770 |
|--|--------|
| Faculty of Agricultural Sciences* | 6,880 |
| Faculty of Natural Sciences | 14,292 |
| Faculty of Business, Economics and Social Sciences | 1,957 |

*(excluding experimental stations)

Reference value: Calendar year: Cut-off date: 31 Dec 2020: Faculty A excluding experimental station: Source: AW. APO5

Third-party funds in the last 5 years according to source

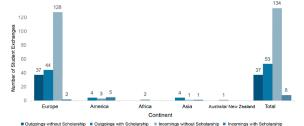


Reference value: Calendar year; Cut-off date: 31 Dec. of the year; Source: AW, APOS Since 2017, Lunds raised from the state of Baden-Voltentherg have been reported as funds from the supervisory authority and no longer as third-party funds. In addition, as a result of the changeover from cameral to commercial accounting, third-party income is reported in accordance with double-entry accounting.

Student mobility (2020)

| | Incomings | Outgoings |
|---|-----------|-----------|
| Faculty of Agricultural Sciences | 21 | 20 |
| Faculty of Natural Sciences | 40 | 29 |
| Faculty of Business, Economics and Social | 81 | 41 |
| Sciences | | |

Student exchange by continent



Reference value: Summer semester 2020 and winter semester 2020/21; Cut-off date: 31 Dec 2020; Source: AA Included programs: Outgoings: all scholarship and exchange programs administrated by the AA, incl. Eras-

mus+; Incomings: all scholarship and exchange programs administrated by the AA. Research collaborations by continent and faculty



Reference value: calendar year; Cross-faculty: Agreements made by two or more faculties; Cut-off date: 31 Dec 2020; Source: AA

Personnel (2020)

| Total number of personnel | 2,113 |
|--------------------------------------|-------|
| Total number of scientific personnel | 991 |
| Professors | 126 |
| Scientific employees | 865 |
| Non-scientific employees | 1,122 |
| Student to instructor ratio | 9.0 |
| Student to professor ratio | 62.7 |

Finances (2020)

| Financial income (in EUR million) | |
|-----------------------------------|-------|
| Funds from Baden-Württemberg | 130.7 |
| Third-party funds | 33.8 |
| Expansion programs | 5.0 |
| Supplementary state funds | 4.0 |
| Total | 173.5 |

Property (2020)

| . , | | |
|---|---------|----|
| Total property University of Hohenheim | 878 | ha |
| Campus property | 374 | ha |
| Property experimental stations off campus | 504 | ha |
| Building space total (main usable area) | 161.932 | m² |

Energy (2020)

| Water consumption | 169,343 m³ |
|-------------------------|------------|
| Heat usage | 47,487 MWh |
| Electricity consumption | 15,403 MWh |

Publisher: University of Hohenheim Editing and Design: Media & Marketing, Marketing & Events

Sources:

Construction and Property Management Department (AFB) Human Resources Department (APO) Technical and Domestic Services Department (AT) Finance Department (AW) Office of International Affairs (AA)

Photos:

Title: University of Hohenheim / Florian Leonhardmair

Contact:

APO 5 | Reporting and Controlling Telephone: +49 (0)711 459 22893 Email: yasemin.erginer@verwaltung.uni-hohenheim.de Last updated: May 2021



^{,--, ,-}